

Indoor LED signage has become an increasingly popular tool for businesses of all sizes to deliver crisp and compelling messages to customers. Samsung's IFR series combines best-in-class LED picture quality, flexible design options and efficient operation in any environment. Advanced picture refinement technology ensures every image provides an immersive viewing experience, with comprehensive calibration tools to ensure all LED displays maintain uniform picture quality. Brilliant, true-to-life image capabilities are supported by multiple installation options for hassle-free and innovative configurations, as well as efficient operation at all times.

## Highlights

- Best-in-class picture quality with advanced image refinement technology
- Support for HDR picture quality up to 8K for immersive viewing experience
- Flexible installations regardless of space constraints
- Factory and mobile calibration for fine-tuned, uniform images across the entire screen
- Redundant system to minimize display malfunction
- Frame rate synchronization for smooth content without screen tearing

### LED Signage an integral part of business

Digital signage has become an important targeting tool in both public and business indoor environments. In indoor spaces often flooded by natural sunlight, it is important to choose the right technology to engage potential customers. LED signage is ideally suited to locations flooded by natural sunlight, providing brilliant picture quality regardless of direct sunlight and glare. LED signage is constantly evolving and well-suited to corporate lobbies, hospitality venues and busy transportation hubs such as airports and railways – providing eye-catching displays whether greeting customers at reception or providing critical information throughout their travels. LED signage is now seen as an integral part of any modern business and as a result, the market is growing fast. Regardless of size, light or configuration, LED signage has the advanced visual capability and flexibility to enhance any business environment.

## IFR series perfectly engineered to captivate customers

Samsung's IFR series is almost perfectly engineered for public and business environments, providing high picture quality, efficient operation and design flexibility. Best-in-class LED display is partnered with advanced HDR technology for up to 8K resolution, creating a truly immersive viewing experience. This is enhanced by rigorous factory calibration and easy mobile calibration for seamless viewing on a fully uniform screen. The IFR series enables smooth viewing, eliminating screen tearing without the need for any additional video processor. A redundancy system is also embedded within the IFR series to prevent any screen failures or downtime for a business' messaging and promotions. The IFR series supports two kinds of cabinets with landscape, portrait, curved and L-shaped installation options, allowing businesses to utilize a flexible design regardless of any environmental constraints.



Brilliant picture quality



operation




Flexible design

## **Brilliant picture quality**



#### Best-in-class LED picture quality

Drawing on Samsung's industry leadership experience, technical knowhow and years of innovation in visual display technology, Samsung has developed LED signage with visual clarity that is second to none. The IFR series provides an impressive viewing experience with best-in-class picture quality for LED, producing images with exact color expression, reduced noise and a full range of grays and blacks.



#### Clearly refined visuals

Utilizing a propriety algorithm, LED HDR creates true-to-life images, turning any content into HDR-level quality without requiring any special metadata. Dynamic Peaking and Inverse Tone Mapping ensure content is always being delivered at optimal peak brightness levels while avoiding glare. Additionally, in-depth Color Mapping prevents color distortion delivering refined and accurate color presentation.



#### Pin-sharp clarity, bright or dark

Discover the true beauty no matter how bright or dark a scene is. The IFR series supports HDR10+ which optimizes brightness and contrast ratio scene-by-scene to ensure each frame looks exactly as intended. With conventional displays, some scenes may look saturated or too dark, but with HDR10+ tone is fine-tuned continuously as content plays, making the picture is as detailed as it is in the real world.



#### HDR experience in large scale

With Multi-link HDR technology, IFR series delivers more impactful content than ever before, providing HDR quality content up to 8K resolution. Using Samsung's proprietary algorithm, Multi-link HDR turns any content into HDR level without needing any special meta-data. Multi-Link HDR is also a flexible solution that can be applied to various layouts and screen sizes with less cabling.







DR configura

## **Efficient operation**



#### Screen uniformity all the time

Samsung's complete and comprehensive calibration solution ensures LED displays continuously maintain picture quality. While all LED screens undergo multi-step factory calibration process to tune individual pixels to uniform brightness and color, users can also easily manage brightness and color uniformity to meet their needs with their mobile devices throughout the lifetime of their display.







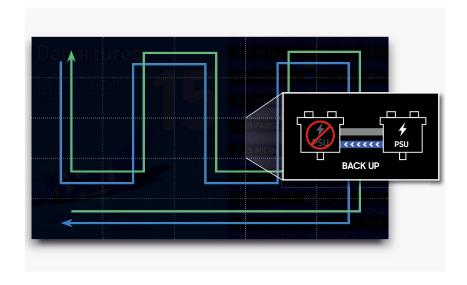
Factory Calibration

Color Expert LED Color Expert LED Mobile



#### Seamless, smooth content playback

Frame rate synchronization, available on Samsung's MagicINFO™ content management platform, guarantees smooth content playback without screen tearing when multiple S-boxes are connected even when combining or splitting content across cabinets. Additionally, thanks to Samsung's MagicINFO™ platform, no additional video processor is required, reducing operation costs.




#### Operational safeguards to minimize downtime

IFR series features multiple operational safeguards intended to minimize screen failures including embedded dual power units and forward and reverse signal redundancy. These redundant systems help to ensure content interruptions are reduced as much as possible, keeping your message front and center.





## Flexible design



#### Flexible design for any location

To provide more flexibility in design, IFR series features two cabinet types. One, a larger and lighter version compared to conventional cabinets to simplify installation, and the other about a quarter of that size to create displays of varying dimensions. With support of portrait, landscape, curved and L-shaped installations, businesses can have ultimate control to create the ideal display for their space.

\* IF015R model does not support pivot functionality.



















## **Specifications**

	Model	IFR		IFR-E				
	Model	IF015R	IF025R	IF015R-E	IF020R-E	IF025R-E	IF040R-E	
Physical Parameter	Pixel Pitch	1.5 mm	2.5 mm	1.5 mm	2.0 mm	2.5 mm	4.0 mm	
	Pixel Configuration	1 red,1 green,1 blue						
	Configuration (LxH, per cabinet)	640 x 360 pixels	384 x 216 pixels	640 x 360 pixels	480 x 270 pixels	384 x 216 pixels	240 x 135 pixels	
	Diode Type	Surface Mount Device (SMD)						
	Dimensions (mm, LxHxD, per cabinet)	960 x 540 x 79.5 mm						
	Dimensions (inch, inchxD, per cabinet)	43.3 x 3.13 inch						
	No. of Modules (WxH, per cabinet)	4 x 3	4 x 3	4 x 3	4 x 3	4 x 3	4 x 3	
	Weight (per cabinet/per m²)	11.8 kg / 22.8 kg	12.4 kg / 23.9 kg					
	Brightness (Peak/Max) (1)	1,600 nit / 800 nit	2,400 nit / 1,200 nit	1,200 nit / 600 nit	1,600 nit /1,000 nit	2,000 nit /1,000 nit	1,500 nit / 900 nit	
	Contrast Ratio	12,000:1	10,000:1	10,000:1	7,200:1	10,000:1	10,000:1	
	Viewing Angle - Horizontal	160°	160°	160°	160°	160°	160°	
Optical Parameter	Viewing Angle - Vertical	160°	160°	160°	160°	160°	160°	
	Bit Depth	16 bit (Internal processing 18bit)						
	Color Temperature - Default	6,500K	6,500K	6,500K	6,500K	6,500K	6,500K	
	Color Temperature - Adjustable	2,800 ~ 10,000K (use S/BOX)						
	Video Rate	50/60 Hz						
Electrical Parameter	Input Power Range	100~240 VAC, 50/60 Hz						
	Power Consumption - Max	694 (W/m²) / 360 (W/ Cabinet)	502 (W/m²) / 260 (W/Cabinet)	541 (W/m²) / 280 (W/Cabinet)	502 (W/m²) / 260 (W/Cabinet)	502 (W/m²) / 260 (W/Cabinet)	502 (W/m²) / 260 (W/Cabinet)	
	Power Consumption - Typ	226 (W/m²) /117 (W/Cabinet)	168 (W/m²) / 87 (W/Cabinet)	203 (W/m²) /105 (W/Cabinet)	168 (W/m²) / 87 (W/Cabinet)	168 (W/m²) / 87 (W/Cabinet)	168 (W/m²) / 87 (W/Cabinet)	
	Heat Generation - Max (BTU/SF)	219.9 BTU/SF per hour	159.1 BTU/SF per hour	171.3 BTU/SF per hour	159.1 BTU/SF per hour	159.1 BTU/SF per hour	159.1 BTU/SF per hour	
	Refresh Rate (Hz)	7,680Hz	6,480Hz	7,680Hz	6,480Hz	6,480Hz	6,480Hz	
	Power Redundancy	Yes	Yes	Yes	Yes	Yes	Yes	
Operational Parameter	Working Temperature/ Humidity	0°C~40°C /10~80%RH						
	Storage Temperature/ Humidity	-20°C~45°C / 5~95%RH						
	IP Rating	IP20	IP20	IP20	IP20	IP20	IP20	
	LED Lifetime	100,000 hours						
Certifica- tion	Certification	EMC Class A, Safety 60950-1, FCC, UL, CB, KCC, RoHS	EMC Class A, Safety 60950-1, FCC, UL, CB, KCC, RoHS	EMC Class A, Safety 60950-1, FCC, UL, CB, KCC, RoHS	EMC Class A, Safety 60950-1, FCC, UL, CB, KCC, RoHS	EMC Class A, Safety 60950-1, FCC, UL, CB, KCC, RoHS	EMC Class A, Safety 60950-1, FCC, UL, CB, KCC, RoHS	
Service	Service	Front	Front	Front	Front	Front	Front	
	Box Dimension (mm, LxHxD)	1,119 x 699 x 206 mm						
Package	Box Volume (m³)	0.161	0.161	0.161	0.161	0.161	0.161	
	Package Weight (kg, per cabinet)	17.5 kg	18.1 kg					
Special Installation	Curve (Concave)	12,000R	12,000R	12,000R	12,000R	12,000R	12,000R	
	Curve (Convex)	N/A	N/A	N/A	N/A	N/A	N/A	
	Rotation	N/A	Yes (90 degree clockwise)					
	Ceiling / Incline (2)	Yes	Yes	Yes	Yes	Yes	Yes	
	L-shape	N/A	N/A	N/A	N/A	N/A	N/A	

<sup>(1)</sup> Peak Value according to IDMS (Information Display Measurement Standard)

<sup>(2)</sup> For ceiling installation, screen should be installed at least 1.8m height with no vibration

	Model	IFR-F		IFR-EF			
		IF015R-F	IF025R-F	IF015R-EF	IF020R-EF	IF025R-EF	IF040R-EF
Physical Parameter	Pixel Pitch	1.5 mm	2.5 mm	1.5 mm	2.0 mm	2.5 mm	4.0 mm
	Pixel Configuration	1 red, 1 green, 1 blue	1 red, 1 green, 1 blue	1 red,1 green,1 blue	1 red, 1 green, 1 blue	1 red, 1 green, 1 blue	1 red, 1 green, 1 blue
	Configuration (LxH, per cabinet)	160 x 360 pixels	96 x 216 pixels	160 x 360 pixels	120 x 270 pixels	384 x 216 pixels	60 x 135 pixels
	Diode Type	Surface Mount Device (SMD)	Surface Mount Device (SM				
	Dimensions (mm, LxHxD, per cabinet)	240 x 540 x 81 mm	240 x 540 x 81 mm				
	Dimensions (inch, inchxD, per cabinet)	23.3 x 3.18 inch	23.3 x 3.18 inch				
	No. of Modules (WxH, per cabinet)	1 x 3	1 x 3	1 x 3	1 x 3	1 x 3	1 x 3
	Weight (per cabinet/per m²)	3.2 kg / 24.7 kg	3.2 kg / 24.7 kg				
Optical Parameter	Brightness (Peak/Max) (1)	1,600 nit / 800 nit	2,400 nit / 1,200 nit	1,200 nit / 600 nit	1,600 nit /1,000 nit	2,000 nit /1,000 nit	1,500 nit / 900 nit
	Contrast Ratio	12,000:1	10,000:1	10,000:1	7,200:1	10,000:1	10,000:1
	Viewing Angle - Horizontal	160°	160°	160°	160°	160°	160°
	Viewing Angle - Vertical	160°	160°	160°	160°	160°	160°
	Bit Depth	16 bit (Internal processing 18bit)	16 bit (Internal processing 18bi				
	Color Temperature - Default	6,500K	6,500K	6,500K	6,500K	6,500K	6,500K
	Color Temperature - Adjustable	2,800 ~ 10,000K (use S/BOX)	2,800 ~ 10,000K (use S/B0				
Electrical Parameter	Video Rate	50/60 Hz	50/60 Hz				
	Input Power Range	100~240 VAC, 50/60 Hz	100~240 VAC, 50/60 Hz				
	Power Consumption - Max	694 (W/m²) / 360 (W/ Cabinet)	617 (W/m²) / 80 (W/Cabinet)	618 (W/m²) / 80 (W/Cabinet)	617 (W/m²) / 80 (W/Cabinet)	617 (W/m²) / 80 (W/Cabinet)	617 (W/m²) / 80 (W/Cabine
	Power Consumption - Typ	309 (W/m²) / 40 (W/Cabinet)	208 (W/m²) / 27 (W/Cabinet)	309 (W/m²) / 40 (W/Cabinet)	208 (W/m²) / 27 (W/Cabinet)	208 (W/m²) / 27 (W/Cabinet)	208 (W/m²) / 27 (W/Cabine
	Heat Generation - Max (BTU/SF)	219.9 BTU/SF per hour	195.5 BTU/SF per hour	195.8 BTU/SF per hour	195.5 BTU/SF per hour	195.5 BTU/SF per hour	195.5 BTU/SF per hour
	Refresh Rate (Hz)	7,680Hz	6,480Hz	7,680Hz	6,480Hz	6,480Hz	6,480Hz
Operational Parameter	Power Redundancy	N/A	N/A	N/A	N/A	N/A	N/A
	Working Temperature/ Humidity	0°C~40°C /10~80%RH	0°C~40°C /10~80%RH				
	Storage Temperature/ Humidity	-20°C~45°C / 5~95%RH	-20°C~45°C / 5~95%RH				
	IP Rating	IP20	IP20	IP20	IP20	IP20	IP20
	LED Lifetime	100,000 hours	100,000 hours				
ertifica- on	Certification	EMC Class A, Safety 60950-1, FCC, UL, CB, KCC, RoHS	EMC Class A, Safety 60950-1, FCC, UL, CB, KCC, RoHS	EMC Class A, Safety 60950-1, FCC, UL, CB, KCC, RoHS	EMC Class A, Safety 60950-1, FCC, UL, CB, KCC, RoHS	EMC Class A, Safety 60950-1, FCC, UL, CB, KCC, RoHS	EMC Class A, Safety 60950 FCC, UL, CB, KCC, RoHS
ervice	Service	Front	Front	Front	Front	Front	Front
Package	Box Dimension (mm, LxHxD)	653 x 148 x 354 mm	653 x 148 x 354 mm				
	Box Volume (m³)	0.0342	0.0342	0.0342	0.0342	0.0342	0.0342
	Package Weight (kg, per cabinet)	4.9 kg	4.9 kg				
Special Installation	Curve (Concave)	3000R	3000R	3000R	3000R	3000R	3000R
	Curve (Convex)	3000R	3000R	3000R	3000R	3000R	3000R
	Rotation	Yes	Yes (90 degree clockwise)	Yes (90 degree clockwise			
	Ceiling / Incline (2)	Yes	Yes	Yes	Yes	Yes	Yes
	L-shape	Yes	Yes	Yes	Yes	Yes	Yes

<sup>(1)</sup> Peak Value according to IDMS (Information Display Measurement Standard)
(2) For ceiling installation, screen should be installed at least 1.8m height with no vibration

# About Samsung Electronics Co., Ltd.

Samsung Electronics Co., Ltd. inspires the world and shapes the future with transformative ideas and technologies. The company is redefining the worlds of TVs, smartphones, wearable devices, tablets, cameras, digital appliances, medical equipment, network systems, and semiconductor and LED solutions. For the latest news, please visit the Samsung Newsroom at news.samsung.com.

#### **LED Signage**

For more information about Samsung LED Signage, visit www.samsung.com/business or www.samsung.com/displaysolutions

Copyright © 2020 Samsung Electronics Co. Ltd. All rights reserved. Samsung is a registered trademark of Samsung Electronics Co. Ltd. Specifications and designs are subject to change without notice. Non-metric weights and measurements are approximate. All data were deemed correct at time of creation. Samsung is not liable for errors or omissions. All brand, product, service names and logos are trademarks and/or registered trademarks of their respective owners and are hereby recognized and acknowledged.

Samsung Electronics Co., Ltd. 416, Maetan 3-dong, Yeongtong-gu, Suwon-si, Gyeonggi-do 443-772, Korea

2020-05

